R412007210 2024-05-15

AVENTICS Series AS3 Air Preparation Units

The AVENTICS Series AS3 is a modular, versatile maintenance unit for universal application. This Series offers compact dimensions, is highly efficient, lightweight and easy-to-use. The AVENTICS Series AS guarantees reliability, safety, and efficiency with a simplified assembly and maintenance efforts.





Technical data

Industry Industrial

Parts Filter pressure regulator

Reservoir, polycarbonate, with PA protective

guard

Port G 1/2

Nominal flow Qn 5100 I/min

Filter porosity 5 µm

Condensate drain fully automatic, open without pressure

Pressure gauge with pressure gauge

Min. working pressure 1.5 bar

Max. working pressure 16 bar Min. ambient temperature -10 °C

Max. ambient temperature 50 °C
Min. regulation range 0.5 bar

Max. regulation range 8 bar

Lock type for padlocks

Type 1-part

Type Can be assembled into blocks

Pressure supply single Mounting orientation vertical



Series AS3

R412007210 2024-05-15

Regulator type Diaphragm-type pressure regulator

Regulator function with relieving air exhaust

Filter element exchangeable

Filter reservoir volume 49 cm³ Max. achievable compressed air class acc. to 6 : 7 : -

ISO 8573-1:2010

Medium Compressed air

Neutral gases

Weight 0.707 kg

Material

Housing material Polyamide

Seal material Acrylonitrile butadiene rubber Material front plate Acrylonitrile butadiene styrene

Material threaded bushing

Material reservoir

Material protective guard

Material filter insert

Part No.

Die cast zinc

Polycarbonate

Polyamide

Polyethylene

R412007210

Technical information

The pressure dew point must be at least 15 °C less than ambient and medium temperature and may not exceed 3 °C.

Note: Polycarbonate reservoirs are susceptible to solvents, supplementary information can be found at "Customer information".

A change in the flow direction (from air supply on the left to air supply on the right) occurs by rotating installation by 180° about the vertical axis. Please see the operating instructions for further details.

Also suitable for separation of fluid oil or water due to the design.

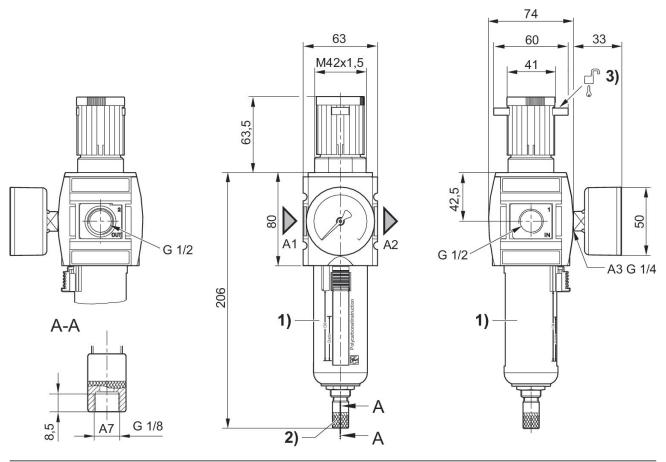
Nominal flow Qn with secondary pressure p2 = 6 bar at Δp = 1 bar

Pressure gauge enclosed separately

The delivered product may vary from that in the illustration.

R412007210 2024-05-15

Dimensions in mm

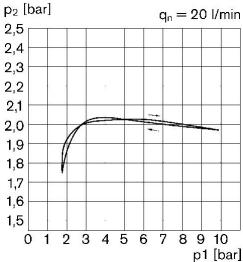


- A1 = input
 A2 = output
 A3 = pressure gauge connection
 A7 = condensate drain
 1) Plastic reservoir and protective guard with window
 2) Fully automatic condensate drain
 3) Mounting option for padlocks, max. shackle Ø 8

R412007210 2024-05-15

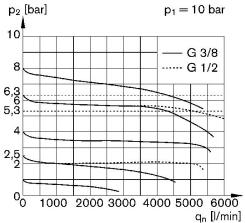
bar)

Pressure characteristics curve



p1 = Working pressure p2 = Secondary pressure qn = Nominal flow

p₂ [bar] 10

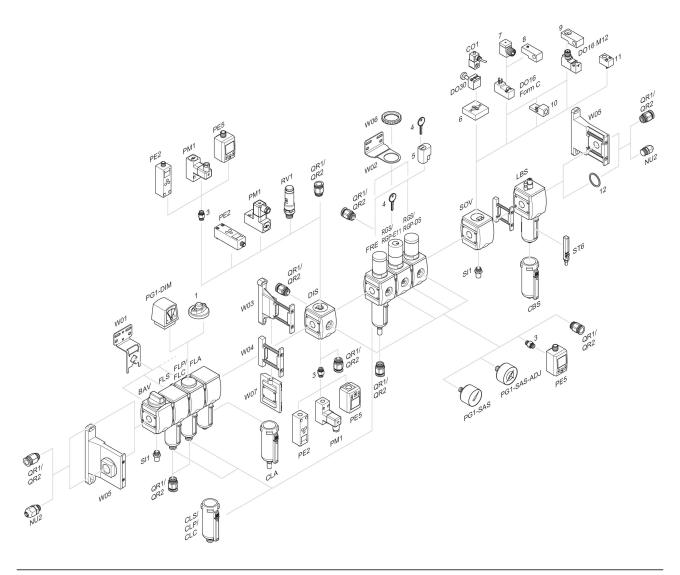


Flow rate characteristic (p2: 0,5 - 8

- p1 = Working pressure
- p2 = Secondary pressure
- qn = Nominal flow

R412007210 2024-05-15

Accessories overview



1 = contamination display 3 = Double nipple 4 = Key for E11 locking 5 = mortise lock 6 = Transition plate DO30 7 = Adapter, Series CON-VP 8 = Mounting aid DO16, form C 9 = Mounting aid DO16, M12 10 = Adapter for external pilot air 11 = Adapter pneumatic operation 12 = Sealing ring